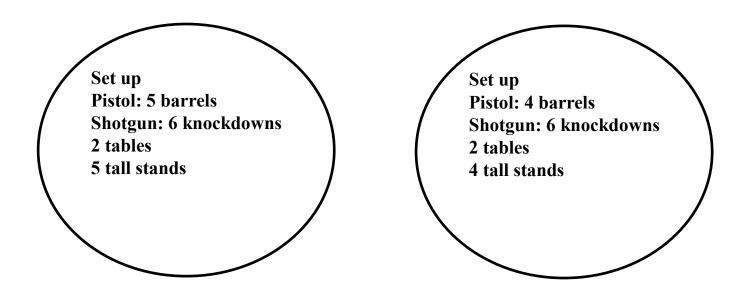


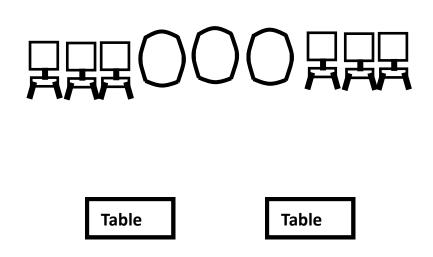
Round Count: 10 pistol, 4 shotgun, 10 carbine

Directions: Shooter standing behind left table with arms raised high. Shotgun staged on right table. Pistols holstered or staged on left table. Carbine on left table.

Procedure: When shooter is ready state your line: <u>Shooter Ready</u>

ATB – With pistols shoot the targets from the left (1-2-5-4-3) and in reverse (5-4-1-2-3) with 2nd pistol. Ground pistols. Repeat sequence with carbine. Ground carbine. Move to right table and with shotgun sweep the targets from the left or right.



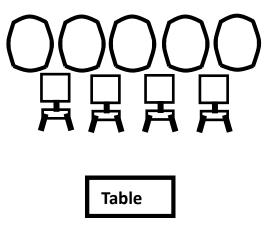


Round Count: 10 pistol, 6 shotgun, 10 carbine

Directions: Shooter standing behind right table at low surrender Shotgun staged on left table. Pistols holstered or staged on right table. Note: Shooter with 2 pistols can have them holstered or stage one gun on each table. If one pistol, can stage a mag or speed loader on each table. When the shooters moves with a pistol it must be safe/ empty. Carbine staged on right table.

Procedure: When shooter is ready state your line: Shooter Ready

ATB – With 1st pistol shoot the targets in a 2-1-2 sweep from either end. Ground pistol. With carbine repeat pistol sequence twice. Ground carbine. Move to left table with pistol and repeat pistol sequence. Ground pistol. With shotgun down 3 targets and move back to the right table and down 3 targets. If no carbine, pistol must be grounded and then picked up before moving.

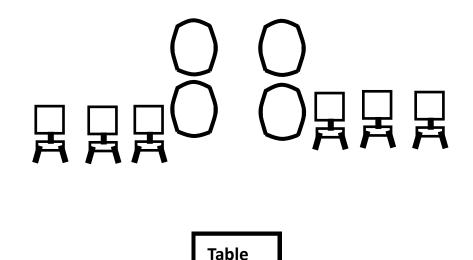


Round Count: 10 pistol, 4 shotgun, 10 carbine

Directions: Shooter standing behind table with arms folded. Pistols holstered or staged on table. Shotgun and carbine staged on table.

Procedure: When shooter is ready state your line: <u>Shooter Ready</u>

ATB – With carbine, double tap sweep the targets from either end. Ground carbine. With 1st pistol, sweep the targets from either end. Ground pistol. With shotgun down all targets. Ground shotgun. With 2nd pistol, sweep the targets from other end. Ground pistols.

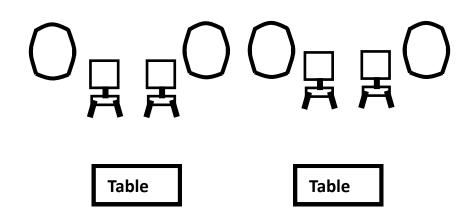


Round Count: 10 pistol, 6 shotgun, 10 carbine

Directions: Shooter standing behind table. Hands on table. Shotgun staged on table. Pistols holstered or staged. Carbine staged on table.

Procedure: When shooter is ready state your line: <u>Shooter Ready</u>

ATB – With pistol shoot the targets in an X started at the top left then top right, then alternate on top target for 6 rounds Ground pistols. Repeat with carbine. Ground carbine. With shotgun down targets from left and make up missed after the first sweep.

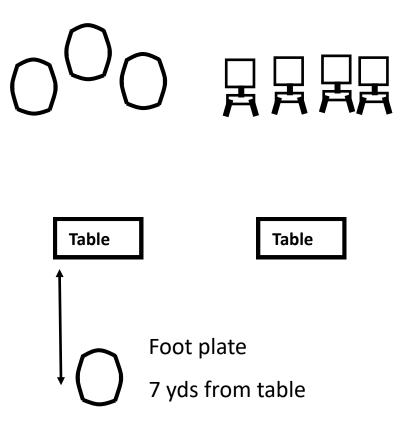


Round Count: 10 pistol, 4 shotgun. 10 carbine

Directions: Shooter standing behind table of choice with hands at sides. Table of choice will have shotgun and either pistol or carbine. Other gun on other table.

Procedure: When shooter is ready state your line: <u>Shooter Ready</u>

ATB – Starting with carbine or pistol, Triple tap the outside target then alternate on the middle targets for 4 rounds and then triple tap the outside target. Ground. With shotgun down two of the targets in front of shooter. Move to other table and ground shotgun. With other weapon, repeat the pistol sequence. Ground. With shotgun down remaining targets.



Round Count: 10 pistol, 4 shotgun., 10 carbine

Directions: Shooter standing on foot plate with either carbine in hand or hands out to the sides. Shotgun on right table. Pistols holstered or staged on left table.

Procedure: When shooter is ready state your line: Shooter Ready

ATB – Starting with carbine, shoot the targets in a counterclockwise sweep starting on any target. Take carbine to left table and ground. If no carbine. Advance to left table. With pistols shoot the targets in a clockwise sweep starting on any target. Ground. Move to shotgun and down all targets.